SARIACCESS PUMP

SA 79

The SANIACCESS Pump is used to install a complete kitchen or laundry. Two service panels on top of the unit allows fast and easy access to internal components.







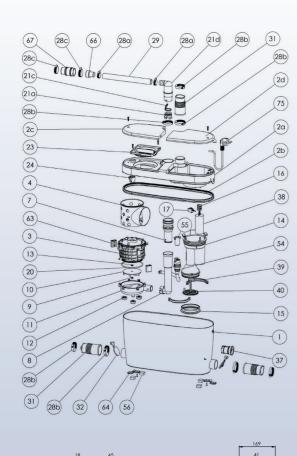


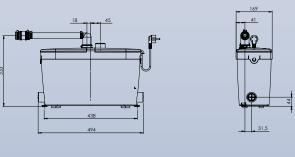














POSSIBLE CONNECTIONS

Dishwasher, washing machine, shower, vanity basin, bath, kitchen sink

VERTICAL PUMPING HEIGHT

Up to 5m

HORIZONTAL PUMPING DISTANCE

Up to 50m (refer to pumping graph below)

RECOMMENDED DISCHARGE PIPE DIAMETER

25mm uPVC Pressure Pipe

NORMAL OPERATING TEMPERATURE

35°C and max 60°C for short periods

ELECTRICAL POWER SUPPLY

220-240V / 50Hz

MOTOR POWER RATING

400W

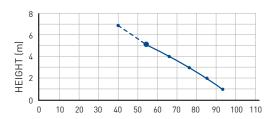
OVERALL MEASUREMENTS (W x H x D)

494 × 333 × 169mm

ACCESSORIES

• Factory pre mounted non return valve (supplied) All horizontal pipework requires a minimum of 1:100 fall

FLOW RATE PERFORMANCE



PUMPING DISTANCE PERFORMANCE

Increase size of horizontal run by one pipe size after 5m

